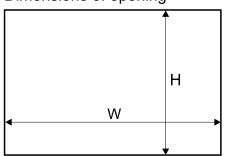
ASSEMBLY INSTRUCTIONS

Dimensions of opening



ATTENTION!

Mirror (4 mm) must be used with a safety backing film.

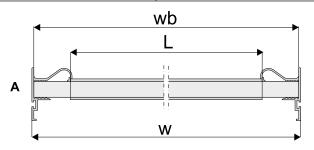
door filling - 10 mm board, 4 mm mirror

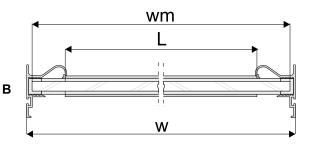
door height	- h	h = H - 32 mm
board height	- hb	hb = h - 2 mm
door width	- w	w = (W - 3 mm + Z) : N
board width	- wb	wb = w - 2 mm
horizontal profile length	- L	L = w - 48 mm
mirror height	- hm	hm = hb - 4 mm
mirror width	- wm	wm = wb - 4 mm

A A	В
h hb	h hm

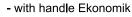
number of doors	- N	2	3
total overlap	- Z	25 mm	50 mm

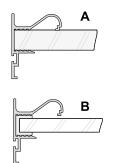
visual design - 4 wings		
door set up	w = (W + 72) : 4	
door set up	w = (W : 2 + 22) : 2	

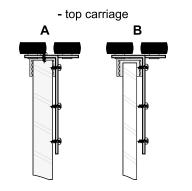


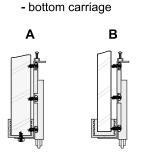


Installation method for fitting 10 mm board (diag. A) and 4 mm mirror or glass (diag. B)









F SEVROLL

